Lifud 莱福德



Applications

Indoor office lighting · decorative lighting · commercial lighting

Descriptions

LF-FMR040YSIII is a 40W constant current LED driver. Its input voltage ranges from 220 to 240Vac and output current is adjustable from 200 to 350mA via DIP switch with every 50mA as a step. It is suitable for Class I light fixtures, including tri-proof light, linear light, etc.

Product Model

LF- <u>F_MR_040_YS_III</u>	
	III: Gen. III of non-isolated flicker free series
	Y: complies with certifications; S: serial number
	• 040: output power: 40W
	MR: indoor metal casing tri-proof light
	F: non-isolated design

Lifud Technology Co., Ltd.

Electrical Characteristics

Ν	lodel		L	F-FMR0	40YSIII	
	Output Voltage	45-130V	30V 40-130V		40-115V	
	Output Current	Adjustable via DIP switch (optional)				
		200mA	250mA		300mA	350mA
	Ripple Current (<100Hz)	±5%				
Output	Flicker Index	Complies with IEE	E Std 1789-201	5		
	CIE SVM	≤0.4				
	IEC-Pst	≤1				
	Current Tolerance	\pm 5%				
	Temperature Drift	±10%				
	Start-up Time	<0.5S				
	Input Voltage	220-240Vac				
	Input Voltage Range	198-264Vac				
	DC Input Voltage	180-264Vdc ^①				
	Input Frequency	0/50/60Hz				
	Input Current	0.3A max.				
	PF	≥0.95				
Input	THD	≤15%				
	Efficiency	≥91%				
	Inrush Current	≤32A ^②				
	Loading Quantities	Model	B10	C10	B16	C16
	of Circuit Breaker	Quantity (pcs)	13	21	21	35
	Leakage Current				I	
Protection	Open Circuit	<200Vdc				
Characteristics	Short Circuit	Auto-recovery				
	Operating Temperature	-30°C - +60°C				
	Operating Humidity	20-95%RH (no condensation)				
Environment Descriptions	Storage Temperature/ Humidity	-30°C - +80°C (6 months in Class I environment); 10-95%RH (no condensation)				
	Atmospheric Pressure	86-106kPa				

Electrical Characteristics

	L-N	1KV	
Inrush Level	L/N-PG	2KV	
	Certifications	ENEC, CE, CB, UKCA, RCM, EL, CCC, EAC	
	Withstand Voltage	I/P-PG: 1.6kV&5mA&60S	
	Insulation Resistance	$\label{eq:linear} I/P\text{-}PG: > 100M\Omega@500Vdc; \ O/P\text{-}PG: > 100M\Omega@500Vdc$	
Safety & EMC	Safety Standards	CB: IEC61347-1:2015, IEC61347-1:2015/AMD1:2017, IEC61347-2-13:2014, IEC61347-2-13:2014/AMD1:2016 CCC:GB 19510.1-2009, GB 19510.14-2009 CE-LVD: EN 61347-2-13:2014/A1:2017, EN 61347-1:2015/A1:2021 EL:EN IEC 61347-2-13 Annex J ENEC: EN 61347-2-13:2014/A1:2017, EN 61347-1:2015/A1:2021,EN IEC62384:2020 UKCA-LVD:EN 61347-1:2015/A1:2021, EN 61347-2-13:2014/A1:2017 EN 62493:2015	
	EMI	CE-EMC/RCM:EN55015, EN61000-3-2, EN61000-3-3 UKCA-EMC:EN IEC 55015:2019/A11:2020, EN 61547:2009, EN IEC 61000- 3-2:2019/A1:2021, EN 61000-3-3:2013/A2:2021 EL:EN IEC 61347-2-13 Annex J CCC:GB/T17743, GB17625.1, GB17625.2	
	EMS	CE-EMC/RCM: EN61000-4-2,3,4,5,6,11 CCC:GB/T17626.2,3,4,5,6,11	
	IP Rating	IP20	
Other	RoHS	RoHS 2.0 (EU) 2015/863	
Parameters	Tc Max	85°C	
	Warranty	5 years [®]	
Test Equipment	AC power source: CHROMA6530, digital power meter: CHROMA66202, oscilloscope: Tektronix DPO3014, DC electronic load: M9712B, LED board, constant temperature and humidity chamber, lightning surge generator: Everfine EMS61000-5B, rapid group pulse generator: Everfine EMS61000-4A, spectroanalyzer: KH3935, hi-pot tester: EEC SE7440, flicker tester (flicker-free coefficient test): Everfine LFA-3000, etc.		
Test Remark	If there are no special remarks, the above parameters are tested at the ambient temperature of 25°C, humidity of 50%, maximum output power and input voltage of 230Vac/50Hz.		

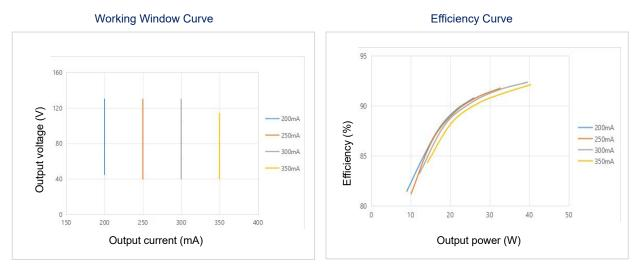
Lifud Technology Co., Ltd.

Electrical Characteristics

Lifud 莱福德

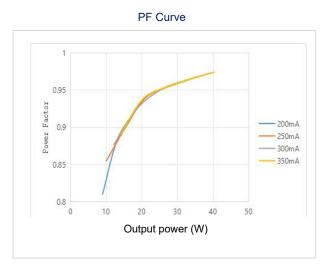
Additional Remarks	 It is recommended that user install the over voltage protection, under voltage protection and surge protection devices in the power supply circuits of light fixtures to ensure electricity safety. The LED driver used in combination with the end device is one of the accessories of the whole light fixture, and the EMC of the whole light fixture is not only susceptible to the driver itself, but to the LED light fixture and the whole light fixture's wiring. Thus, the manufacturer of LED light fixture should re-confirm the EMC of the whole light fixture before the whole light fixture is finished. The test conditions of the circuit breaker configuration quantity are the same as those of the inrush current. The PC cover, casing and end cap for assembling the LED driver in the light fixture must meet the fire rating of UL94-V0 or above. It is well-advised that the withstanding voltage of LEDs and aluminum substrates >3kV. It is recommended to install double-pole switch at AC input terminal. If user uses the single-pole switch, make sure to connect it to wire L (live wire), otherwise the afterglow of light fixture would be incurred after the AC is disconnected. There exists stray capacitance between LED light fixture and aluminum substrate, and the light
	 fixture will have transient slight brightness the moment the mains is connected and the aluminum substrate is connected to the earth (the whole light fixture connected to the earth). This is of no abnormalities for a non-isolated LED driver. And if the above issue needs to be avoided, please replace the non-isolated with the isolated. 8. The light panel, fixed bracket and driver grounding should be secure. Note: DC input is only for emergency with the maximum using time of 90 mins @190uS 5 years@Tc≤81°C

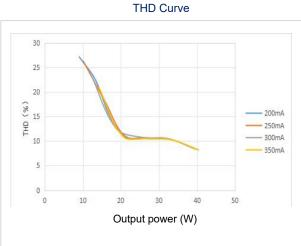
Product Characteristic Curves



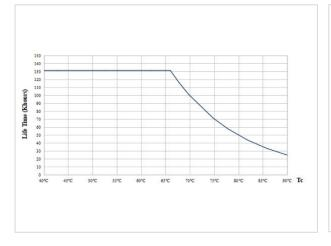
Lifud Technology Co., Ltd.

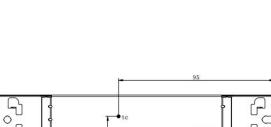
Product Characteristic Curves





Lifetime Curve





C

Tc Point Testing Diagram

Product Definitions

Product Terminal

INPUT		
AC-L	AC live wire input	
AC-N	AC neutral wire input	
÷	Earth wire	

	OUTPUT
LED+	Positive electrode output of LED driver
LED-	Negative electrode output of LED driver

Lifud Technology Co., Ltd.

Product Definitions

Product DIP Switch

I rated (CC)	1	2
200mA(45-130Vdc)	-	-
250mA(40-130Vdc)	-	ON
300mA(40-130Vdc)	ON	-
*350mA(40-115Vdc)	ON	ON

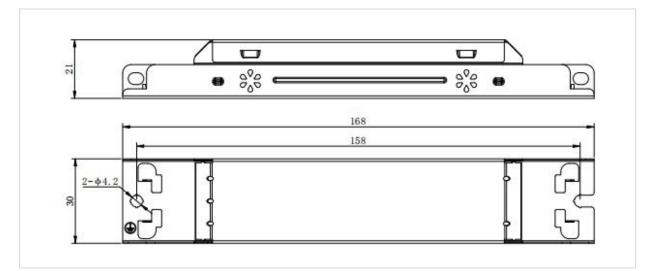
Remark: "-": shift OFF. "*": default current. DIP when power on is NOT allowed. Please disconnect the AC power before DIP.

Structure & Dimensions (unit: mm)

Product Dimensions

Model	Overall Appearance (L*W*H)	Distance Between 2 Positioning Holes (L)	Diameter of Positioning Hole (D)
LF-FMR040YSIII	168*30*21mm(±0.5mm)	158mm (±0.2mm)	4.2mm

Structure Diagram



Packaging Specifications

Model	LF-FMR040YSIII	
Carton Size	385*285*210mm (L*W*H)	
Quantity	12 pcs/layer; 7 layers/ctn; 84 pcs/ctn	
Weight	0.11 kg \pm 5% /pc; 9.85 kg \pm 5%/ctn	

Transportation and Storage

1. Transportation

- Suitable transportation means: vehicles, boats and aeroplanes.
- In transit, it is necessary to prepare awnings for rain or sun protection. Moreover, please keep civilized loading and unloading to prevent the vibration or impact of LED driver as much as possible.

2. Storage

• The storage of LED driver shall conform to the standard of Class I environment. When using LED drivers which have been stored for more than 6 months, please re-test them firstly. Do not use them unless they are tested to be qualified.

Cautions

- Please use Lifud LED driver according to its parameters in the specification, otherwise the LED driver may malfunction.
- Using any incompatible light fixtures or those that have not been certified may cause fire, explosion or other risks.
- Man-made damage is beyond the scope of Lifud warranty service.

Remark: Lifud Tecnology Co., Ltd. reserves the right to interpret any contents of this specification.