

## **Features**

- · Flicker free
- · High efficiency; high PF
- IP20
- · Suitable for Class I light fixtures
- · 5-year warranty (please refer to the warranty condition)






# **Applications**

· Indoor office lighting · decorative lighting · commercial lighting

# **Descriptions**

LF-FMR120YSIII is a 120W constant current LED driver. Its input voltage ranges from 220 to 240Vac and output current is adjustable from 300 to 750mA via DIP switch with every 50mA as a step. It is suitable for Class I light fixtures, including tri-proof light, linear light, etc.

#### **Product Model**





## **■** Electrical Characteristics

Model		LF-FMR120YSIII									
Output Voltage		54-230V									
	Output Current	Adjustable via DIP switch (optional)									
		300mA	350mA	400mA	450mA	500mA	550mA	600mA	650mA	700mA	750mA
	Ripple Current (<100Hz)	±5%									
Output	Flicker Index	Complies with IEEE Std 1789-2015									
	CIE SVM	≤0.4									
	IEC-Pst	≤1									
	Current Tolerance	±7%	±7% ±5%								
	Temperature Drift	±10%	±10%								
	Start-up Time	<0.5S									
	Input Voltage	220-240Vac									
	Input Voltage Range	198-264Vac									
	DC Input Voltage	200-264Vdc <sup>①</sup>									
	Input Frequency	0/50/60Hz									
	Input Current	0.66A Max@220-240Vac; 0.28-0.62A@220-240Vdc									
Input	PF			≥0.95 <sup>®</sup>							
input	THD	≤10% <sup>®</sup>									
	Efficiency	≥94%®									
	Inrush Current	≤60A <sup>®</sup>									
	Loading Quantities of Circuit Breaker	Model		B10		C10		B16		C16	
		Quantit	ty (pcs)	6		11		11		18	
	Leakage Current	≤0.7mA									
Protection	Open Circuit	<250Vdc									
Characteristics	Short Circuit	Auto-recovery									
	Operating Temperature	-30°C - +60°C									
Environment	Operating Humidity	20-95%RH (no condensation)									
Descriptions	Storage Temperature/ Humidity	-30°C - +80°C (6 months in Class I environment); 10-95%RH (no condensation)									
	Atmospheric Pressure	86-106kPa									



## **■** Electrical Characteristics

	L-N	1KV			
Inrush Level	L/N-PG	2KV			
Withstand Voltage		ENEC, CE, CB, UKCA, RCM, EL, CCC, EAC			
		I/P-PG: 1.6kV&5mA&60S			
		I/P-PG O/P-PG: >100MΩ@500Vdc			
Safety & EMC	Safety Standards	CB: IEC61347-1:2015, IEC61347-1:2015/AMD1:2017, IEC61347-2-13:201 IEC61347-2-13:2014/AMD1:2016 CCC:GB 19510.1-2009, GB 19510.14-2009 CE-LVD: EN 61347-2-13:2014/A1:2017, EN 61347-1:2015/A1:2021 EL:EN IEC 61347-2-13 Annex J ENEC: EN 61347-2-13:2014/A1:2017, EN 61347-1:2015/A1:2021,EN IEC 62384:2020 UKCA-LVD:EN 61347-1:2015/A1:2021, EN 61347-2-13:2014/A1:2017 EN 62493:2015			
	ЕМІ	CCC:GB/T17743, GB17625.1, GB17625.2 CE-EMC/RCM:EN55015, EN61000-3-2, EN61000-3-3 EL:EN IEC 61347-2-13 Annex J UKCA-EMC:EN IEC 55015:2019/A11:2020, EN 61547:2009, EN IEC 61000-3-2:2019/A1:2021, EN 61000-3-3:2013/A2:2021			
	EMS	CCC:GB/T17626.2,3,4,5,6,11 CE-EMC/RCM: EN61000-4-2,3,4,5,6,11			
	IP Rating	IP20			
Other	RoHS	RoHS 2.0 (EU) 2015/863			
Parameters	Tc Max	90°C			
	Warranty	5 years <sup>®</sup>			
Test Equipment	AC power source: CHROMA6530, digital power meter: CHROMA66202, oscilloscope: Tektronix DPO3014, DC electronic load: M9712B, LED board, constant temperature and humidity chamber, lightning surge generator: Everfine EMS61000-5B, rapid group pulse generator: Everfine EMS61000-4A, spectroanalyzer: KH3935, hi-pot tester: EEC SE7440, flicker tester (flicker-free coefficient test): Everfine LFA-3000, etc.				
Test Remark	If there are no special remarks, the above parameters are tested at the ambient temperature of 25°C, humidity of 50%, maximum output power and input voltage of 230Vac/50Hz.				



#### ■ Electrical Characteristics

- 1. It is recommended that user install the over voltage protection, under voltage protection and surge protection devices in the power supply circuits of light fixtures to ensure electricity safety.
- 2. The LED driver used in combination with the end device is one of the accessories of the whole light fixture, and the EMC of the whole light fixture is not only susceptible to the driver itself, but to the LED light fixture and the whole light fixture's wiring. Thus, the manufacturer of LED light fixture should re-confirm the EMC of the whole light fixture before the whole light fixture is finished.
- 3. The test conditions of the circuit breaker configuration quantity are the same as those of the incush current
- 4. The PC cover, casing and end cap for assembling the LED driver in the light fixture must meet the fire rating of UL94-V0 or above.
- 5. It is well-advised that the withstanding voltage of LEDs and aluminum substrates >3kV.
- 6. It is recommended to install double-pole switch at AC input terminal. If user uses the single-pole switch, make sure to connect it to wire L (live wire), otherwise the afterglow of light fixture would be incurred after the AC is disconnected.

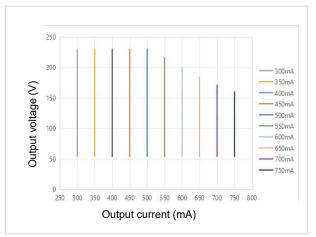
# Additional Remarks

- 7. There exists stray capacitance between LED light fixture and aluminum substrate, and the light fixture will have transient slight brightness the moment the mains is connected and the aluminum substrate is connected to the earth (the whole light fixture connected to the earth). This is of no abnormalities for a non-isolated LED driver. And if the above issue needs to be avoided, please replace the non-isolated with the isolated.
- 8. The light panel, fixed bracket and driver grounding should be secure. Note:
- ① DC input is only for emergency with the maximum using time of 90 mins
- ② When the output current is 300/350mA, the PF  $\geq$ 0.93; when the output current is 400-750mA, the PF  $\geq$ 0.95.
- ③ When the output current is 300-400mA, the THD ≤20%; when the output current is 450-750mA, the THD ≤10%.
- ⓐ When the output current is 300mA, the efficiency is ≥92%; when the output current is 350-400mA, the efficiency is ≥93%, and when the output current is 450-750mA, the efficiency is ≥94%.
- ⑤ @180uS
- ⑥ 5 years@Tc≤90°C

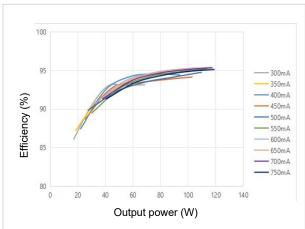


## **■ Product Characteristic Curves**

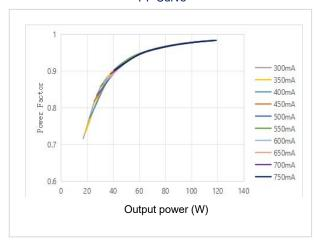
## Working Window Curve



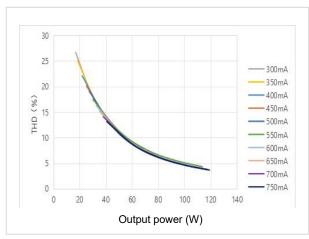
## **Efficiency Curve**



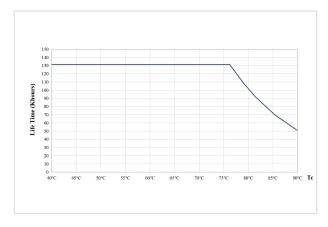
PF Curve



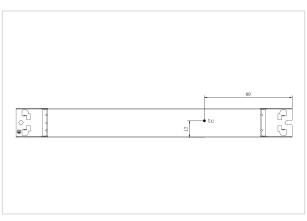
**THD Curve** 



Lifetime Curve



Tc Point Testing Diagram



Lifud Technology Co., Ltd.



## **■** Product Definitions

#### **Product Terminal**

INPUT				
AC-L	AC live wire input			
AC-N	AC neutral wire input			
<b>(</b>	Earth wire			

OUTPUT				
LED+ Positive electrode output of LED driver				
LED-	Negative electrode output of LED driver			

#### **■** Product Definitions

#### **Product DIP Switch**

I rated (CC)	1	2	3	4
300mA (54-230Vdc)	ON	ON	ON	ON
350mA (54-230Vdc)	ON	-	ON	ON
400mA (54-230Vdc)	-	-	ON	ON
450mA (54-230Vdc)	ON	-	-	ON
500mA (54-230Vdc)	ON	-	ON	-
550mA (54-216Vdc)	-	-	-	ON
600mA (54-200Vdc)	-	•	ON	-
650mA (54-184Vdc)	-	ON	-	-
700mA (54-171Vdc)	ON	-	-	-
*750mA (54-160Vdc)	-	-	-	-

Remark: "-": shift OFF. "\*": default current. DIP when power on is NOT allowed. Please disconnect the AC power before DIP.

# ■ Structure & Dimensions (unit: mm)

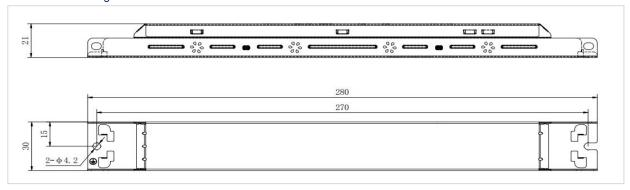
#### **Product Dimensions**

Model	Overall Appearance (L*W*H)	Distance Between 2 Positioning Holes (L)	Diameter of Positioning Hole (D)	
LF-FMR120YSIII	280*30*21mm (±0.5mm)	270mm (±0.2mm)	4.2mm	



# ■ Structure & Dimensions (unit: mm)

#### Structure Diagram



# Packaging Specifications

Model	LF-FMR120YSIII		
Carton Size	385*285*210mm (L*W*H)		
Quantity	6 pcs/layer; 7 layers/ctn; 42 pcs/ctn		
Weight	0.20 kg $\pm$ 5% /pc; 9.33 kg $\pm$ 5%/ctn		

## Transportation and Storage

#### 1. Transportation

- Suitable transportation means: vehicles, boats and aeroplanes.
- In transit, it is necessary to prepare awnings for rain or sun protection. Moreover, please keep civilized loading and unloading to prevent the vibration or impact of LED driver as much as possible.

# 2. Storage

The storage of LED driver shall conform to the standard of Class I environment. When using LED drivers which
have been stored for more than 6 months, please re-test them firstly. Do not use them unless they are tested to
be qualified.

### **Cautions**

- Please use Lifud LED driver according to its parameters in the specification, otherwise the LED driver may malfunction.
- · Using any incompatible light fixtures or those that have not been certified may cause fire, explosion or other risks.
- · Man-made damage is beyond the scope of Lifud warranty service.

Remark: Lifud Tecnology Co., Ltd. reserves the right to interpret any contents of this specification.