

Product Description

LF-GSD075YV024B series is a 75W constant voltage LED driver with functions of DALI DT6 dimming and push dimming. Input voltage: 220-240VAC; rated output voltage: 24V; rated output current: 3.125A. It is a reliable constant voltage LED driver with high efficiency and low THD, suitable for indoor LED strip.

Features

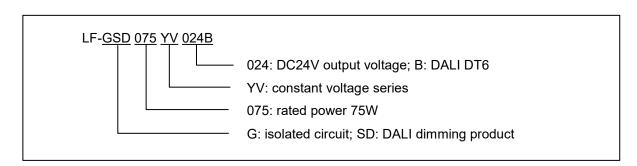
- IP20
- Suitable for Class II light fixtures
- Built-in active power factor correction function
- DALI + Push dimming functions, dimming depth: 0.1%
- Flicker free
- Small size; high efficiency (typical value ≥ 88%)
- All-round protections: over voltage, over load, short circuit
- 5-year warranty (Please refer to the warranty condition.)

Applications

- LED strip
- Luminous character
- Light box



Naming





Electrical Characteristics

Model			LF-GSD07	75YV024B		
Output	Output Voltage	24Vdc				
	Output Current	0-3.125A				
	Output Power	75W max @220-240Vac				
	Flicker Index	IEC-Pst≤1, CIE SVM≤0.9, Modulation Depth≤1%, meet with flicker free standard (IEEE Std 1789-2015)				
	Ripple Voltage	240mV max				
	Voltage Tolerance	±2%				
	Temperature Drift					
	Start-up Time	<1S @230Vac				
	Input Voltage	220-240Vac (voltage limit: 198-264Vac)				
	DC Input Voltage	282-340Vdc (voltage limit: 255-373Vdc)				
	Input Frequency	47Hz-63Hz				
	Input Current	0.6A Max.				
	Power Factor	≥0.95@230Vac (full load)				
	THD	≤15%@230Vac (full load)				
Input	Efficiency	≥88%@230Vac (full load)				
	Inrush Current	≤55A & 200uS @230Vac				
	Load Quantity	Circuit Breaker Model	B10	C10	B16	C16
	Carried by the Circuit Breaker	Quantity (pcs)	8	11	13	17
	Leakage Current	≤0.5mA				
	Standby Power Consumption	≤1.5W (when DALI signal is OFF)				
Protection	Open Circuit	<30V				
Characteristics	Short Circuit	Hiccup mode (auto-recovery)				
Environment Descriptions	Operating Temperature	-20℃~+45℃				
	Operating Humidity	20-90%RH (no condensation)				
	Storage Temperature/ Humidity	-40°C~+ 80°C (six months under class I environment); 10-95%RH (no condensation)				
	Atmospheric Pressure	86KPa~106KPa				



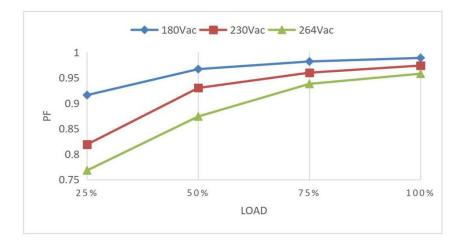
LF-GSD075YV024B Constant Voltage DALI-2 DT6 Flicker-Free LED Driver

	Certifications	ENEC, CE, CB, RCM, CCC	
	Withstanding Voltage	I/P-O/P: 3.75KV, 5mA, 60S	
	Insulation Resistance	I/P-O/P: >100MΩ @500Vdc	
	Safety Standards	ENEC: EN61347-1:2015, EN 61347-2-13:2014/A1:2017,	
		EN 62384: 2016/A1:2009	
Safety and		CE-LVD: EN 61347-2-13:2014/A1:2017, EN 61347-1:2015,	
Electromagnetic		EN 62493:2015	
Compatibility		CB: IEC 61347-1:2015,IE61347-2-3:2014,	
		IEC 61347-2-13:2014/AMD1:2016	
		SAA: AS 61347.2-13:2018	
		CCC: GB19510.1-2009, GB19510.14-2009	
	□ NAI	CE-EMC/RCM: EN55015,EN61000-3-2,EN61000-3-3	
	EMI	CCC: GB/T17743,GB17625.1,GB17625.2	
	5140	CE-EMC/RCM: EN61000-4-2,3,4,5,6,11	
	EMS	CCC:GB/T17626.2,3,4,5,6,11	
	IP Rating	IP20	
011	RoHS	RoHS 2.0 (EU) 2015/863	
Others	Warranty Condition	5 yrs (Tc≤77.5℃)	
	DALI Standard	IEC 62386-101 102 207: DALI 2.0	
	It is recommended that customer should install overvoltage and undervoltage protection devices in the power supply circuits of the light fixture ensure safety before connecting to electricity.		
Remarks	2. The PC cover, casing, end caps and other parts of the LED driver inside the LED light fixture must conform to UL94-V0 flammability standard or above.		
	3. As an accessory, the LED driver is not the only factor determining the EMC performance of the LED light fixture. The structure and the wiring of the light fixture are also relevant. Thus it's strongly recommended the LED light fixture manufacturer should re-confirm the EMC of the whole LED light fixture.		
	4. Unless otherwise stated, the parameters of PF, THD and efficiency are test results under the conditions of ambient temperature of 25 \pm 5°C, humidity of 50%, input voltage of 230Vac and full load.		

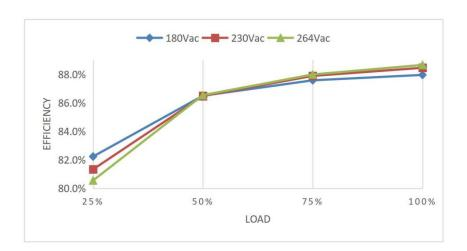


Characteristic Curve

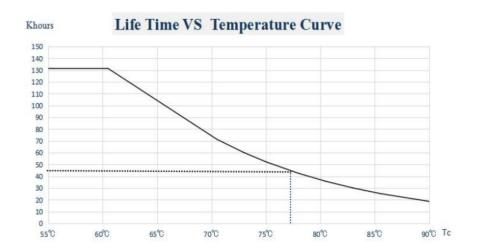
■ PF Curve



■ Efficiency Curve



■ Lifetime Curve





Operations of Dimming

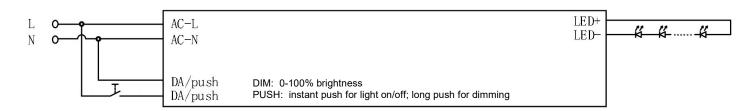
■ Definitions of Input/Output Terminals

INPUT		
AC-L	AC live wire input	
AC-N	AC neutral wire input	
NC	Vacant	
DA/PUSH	DALI/PUSH dimming signal input	
DA/PUSH	DALI/PUSH dimming signal input	

OUTPUT

LED+	Positive electrode output of driver
LED-	Negative electrode output of driver

■ Wiring Diagram of Brightness Changing in Push Dimming Mode



Remark: Before using PUSH dimming function, please connect AC-L/AC-N to electricity FIRST, then connect the PUSH terminal to electricity. Otherwise the PUSH terminal will be burned.

■ Brightness Changing in Push Dimming Mode

Operation	Operation Time	Function
Instant Push	0.1 - 0.5 sec	LED Light on / off
Long Push	0.6 - 5 sec	Dim up / down
Reset Push	> 9 sec	Reset to the 50% luminance

The push operation won't cause any variation if it's less than 0.1 sec.

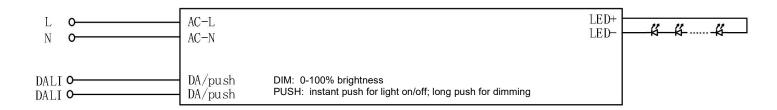
- The minimum dimming depth of push dimming is 1% (lout).
- When entering to the push dimming mode for the first time, it's default to be 100% luminance output.
- For the first long press on the push button, the luminance dims down.
- In subsequent operations, the brightness changing direction (dim up or dim down) of every long press on the push button is opposite to the last one.

DALI dimming operations

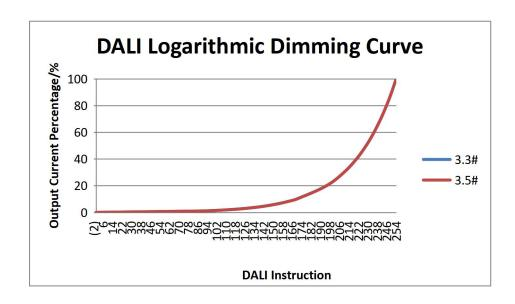
- Factory default setting is 100% luminance and logarithmic dimming curve
- Connect the DALI signal to the DA/PUSH terminals, no positive or negative designation.
- DALI protocol includes 16 groups and 64 IP addresses.
- The minimum dimming depth of the DALI dimming is 0.1% (lout).



■ Wiring Diagram of DALI Dimming Operation



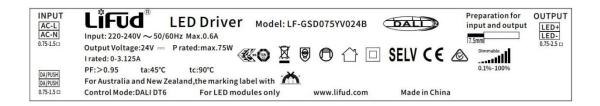
■ DALI Logarithmic Dimming Curve



■ Instructions of switching dimming modes

- For the first time being powered on, it's default to be in the DALI dimming mode at 100% luminance output
- Switching between the DALI dimming and the push dimming modes:
 - ♦ Switch to the push dimming mode: Long press the push button for over 0.6 sec and then it's switched to the push dimming mode. The current output status is the same as the previous one.
 - ◆ Switch to the DALI dimming mode: Receiving any DALI instruction will switch to the DALI dimming mode. If it's a non-dimming instruction, the output status remains the same. If it's a dimming instruction, the light will be dimmed as the instruction tells.

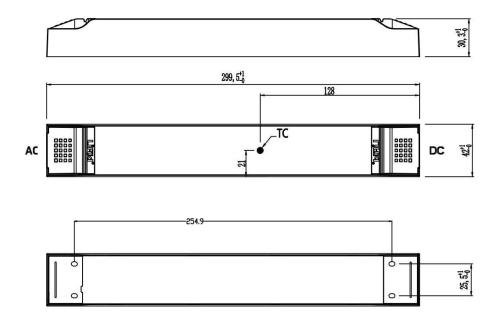
Label







Dimensions (unit: mm)



Packaging Specification

Model	LF-GSD075YV024B
Packaging Box Size	400*310*170 mm (L*W*H)
Quantities	11 pcs/layer; 3 layers/ctn; 33 pcs/ctn
Weights	330 g/pc; 11.9 kg/ctn

Transportation & Storage

■ Transportation

- Suitable transportation means: vehicles, boats and aircraft.
- During transportation, there should be awnings for rain protection and sun protection. Civilized loading and unloading are required. There should be no severe vibration or impact.

■ Storage

• Storage in accordance with the provisions of the Class I environment. For products which have been stored for more than six months, they mustn't be used until they pass the re-inspection.

Attention

- Please use this product according to its specifications otherwise there may be malfunction.
- Use light fixtures that have not been certified or are not compatible with the LED drivers may cause fire or other hazards.
- Man-made damage, any use beyond the specification and non-original-factory modification are not covered by warranty.

Remark: The final interpretation right of the contents of this data sheet belongs to Lifud Technology Co., Ltd.