

SPECIFICATION FOR APPROVAL

Customer:				
Product Material No.:				
Model No.	LF-GIR013YS			
Version :	V1.0			

Manufacturer: Sichuan Ledfriend Technology Co., Ltd

Customer Approval

Tested by	Checked by	Approved by

Ledfriend Approval

Tested by	Checked by	Approved by
Zhu Nengwu	Zhou Zhiqiang	Zhou Xiaoliao

The full model numbers required by customers

Full model No.	 Full model No.	
Full model No.	Full model No.	

E.C. List

Version	Description of change	Engineer	Date
V1.0	Original release	Huang Chao	2016-08-23

Shenzhen Ledfriend Optoelectronics Co., Ltd

4th&5th Floor, Building 14A, Taihua Wutong Island, Gushu Development Zone, Xixiang, Bao'an District, Shenzhen www.lifud.com | China service hotline: 400-096-6815 (China technical support: 13410244507)

Scan the code below and read the electronic brochure online.





深圳市莱福德光电有限公司 SHENZHEN LEDFRIEND OPTOELECTRONICS CO.,LTD.

1. Product description



Isolated LED driver suitable for class II LED luminaires.

Category: flicker-free AC220-240V plastic case series. Product properties: high price performance ratio, flicker coefficient<1%. Application: commercial, residential and decorative lighting. Warranty: 3 years (please refer to the warranty condition).

Certifications:



2. Technical data (1)

	Full model number	LF-GIR013YS0220H	LF-GIR013YS0250H	LF-GIR013YS0280H	
	Output voltage		25-42VDC	·	
	Output current	220mA	250mA	280mA	
	Ripple voltage	<1V			
Output	Current tolerance	±5%			
	Time to light	230Vac <0.5S			
	Temperature drift	±10%			
	Line regulation	±5%			
	Line regulation	±5%			
	Rated input voltage	220-240 Vac (Max input voltage: 180-264Vac)			
	Frequency	47Hz-63Hz			
	Input current	0.15A Max			
_	Power factor	≥0.5/230Vac	≥0.5/230Vac	≥0.5/230Vac	
Input	THD	/	/	/	
	Efficiency	≥79%/230Vac	≥80%/230Vac	≥80%/230Vac	
	In-rush current (peak /duration)	I<60A/350uS@230Vac			
	Typ. power input on stand-by	Pin<1W			
Protective	No-load Max. output voltage (no-load voltage) 80V Short-circuit Hiccup mode (auto-recovery)				
features					
	Working temperature	-30°C - +50°C			
. .	Working humidity	20-90%RH (no condensation)			
Environment condition	Storage temperature/humidity	$-40^{\circ}C \sim +80^{\circ}C$ (6 months under the class I environment); 10-90%RH (no condensation)			
	Atmospheric pressure	86-106KPa			
	Certifications	TUV, RCM, CE, CCC			
	Hi-pot test	I/P-O/P: 3.75KVac, <5mA, 60S			
Safety and	Insulation resistance	I/P-O/P: 500VDC, >100MΩ			
norms	Surge level	Comply with IEC61000-4-5(L	/N: 1KV)		
	EMI	Comply with EN55015, EN61000-3-2.			
	EMS	Comply with EN61000-4-2, 3, 4, 5, 6, 8, 11; EN61547.			
	Packing (weight)	Net weight:52g±5%/pc;160pcs/carton; 10KG±5%/carton. Carton size:39x29 x21cm			
Others	IP level	IP20			
	Warranty condition	3 years (Max. case temperatur	e must not exceed 80°C).		
Testing equipments	AC power source: CHROMA6530, digital power meter: CHROMA66202, Oscilloscope: Tektronix DPO3014, DC electronic load: M9712B, LED board, constant temperature and humidity chamber, lightning surge generator: Everfine EMS61000-5B, rapid group pulse generator: Everfine EMS61000-4A, spectroanalyzer: KH3935, hi-pot tester: TH9201B, flicker-free tester (flicker-free coefficient tester) 60N-01, etc.				
Test	The parameters above	ncluding the power factor, THD	, efficiency are all tested under	the ambient temperature 25	
conditions	°C and humidity 50%, AC input 230V and 90% DC load.				
Additional Remark	 In the power supply circuit, it is recommended that the customer should install an over-under-voltage protection and surge protection device to ensure the safety of using electricity. The PC cover, shell, end caps used together with the LED driver inside the LED lamp must meet the UL94V-0 				



深圳市莱福德光电有限公司 SHENZHEN LEDFRIEND OPTOELECTRONICS CO.,LTD.

fire rating level or above.

3. As a part of the LED lamp, the LED driver is not the only factor determining the EMC performance of the LED lamp. And the EMC performance is also related to the LED lamp's structure and the wire routing. Thus we strongly recommend the manufacturer of the finished LED lamp must re-confirm the EMC of the LED lamps.

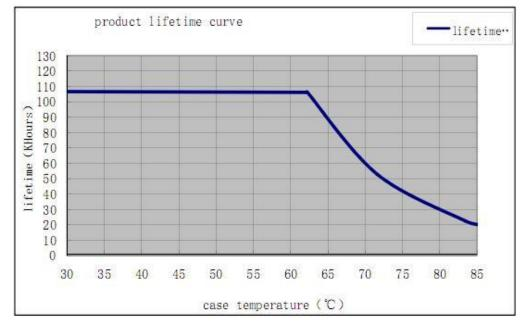
Technical data (2)

ttput voltage ttput current pple voltage ment tolerance me to light mperature drift ne regulation ne regulation ted input voltage equency put current wer factor HD ficiency rush current (peak aration) p. power input on md-by p-load	25-42VDC 300mA <1V ±5% 230Vac <0.5S ±10% ±5% ±5% 220-240 Vac (Max input volta 47Hz-63Hz 0.15A Max ≥0.5/230Vac / ≥80%/230Vac I<60A/350uS@230Vac	25-38VDC 320mA age: 180-264Vac) ≥0.5/230Vac / ≥81%/230Vac	25-38VDC 350mA ≥0.5/230Vac	
pple voltage pple voltage me to light mperature drift ne regulation ne regulation ted input voltage equency put current wer factor HD ficiency rrush current (peak uration) p. power input on md-by o-load	<1V ±5% 230Vac <0.5S ±10% ±5% ±5% 220-240 Vac (Max input volta 47Hz-63Hz 0.15A Max ≥0.5/230Vac / ≥80%/230Vac	age: 180-264Vac) ≥0.5/230Vac /	≥0.5/230Vac	
me to light mperature drift ne regulation ne regulation ted input voltage equency put current wer factor HD ficiency rush current (peak uration) p. power input on nnd-by p-load	±5% 230Vac <0.5S ±10% ±5% 220-240 Vac (Max input volta 47Hz-63Hz 0.15A Max ≥0.5/230Vac / ≥80%/230Vac	≥0.5/230Vac	/	
me to light mperature drift ne regulation ne regulation ted input voltage equency put current wer factor HD ficiency rrush current (peak uration) p. power input on nnd-by p-load	230Vac <0.5S ±10% ±5% ±20-240 Vac (Max input volta 47Hz-63Hz 0.15A Max ≥0.5/230Vac / ≥80%/230Vac	≥0.5/230Vac	/	
mperature drift ne regulation ne regulation ted input voltage equency put current wer factor HD ficiency -rush current (peak uration) p. power input on ind-by o-load	±10% ±5% ±5% 220-240 Vac (Max input volta 47Hz-63Hz 0.15A Max ≥0.5/230Vac / ≥80%/230Vac	≥0.5/230Vac	/	
ne regulation ne regulation tted input voltage equency put current wer factor HD ficiency -rush current (peak uration) p. power input on md-by o-load	±5% ±5% 220-240 Vac (Max input volta 47Hz-63Hz 0.15A Max ≥0.5/230Vac / ≥80%/230Vac	≥0.5/230Vac	/	
ne regulation ne regulation ited input voltage equency put current wer factor HD ficiency -rush current (peak uration) p. power input on nd-by -b-load	±5% 220-240 Vac (Max input volta 47Hz-63Hz 0.15A Max ≥0.5/230Vac / ≥80%/230Vac	≥0.5/230Vac	/	
tted input voltage equency put current wer factor HD ficiency rush current (peak uration) p. power input on nd-by p-load	220-240 Vac (Max input volta 47Hz-63Hz 0.15A Max ≥0.5/230Vac / ≥80%/230Vac	≥0.5/230Vac	/	
equency put current wer factor HD ficiency rush current (peak uration) p. power input on nnd-by p-load	47Hz-63Hz 0.15A Max ≥0.5/230Vac / ≥80%/230Vac	≥0.5/230Vac	/	
put current wer factor HD ficiency -rush current (peak uration) rp. power input on ind-by p-load	0.15A Max ≥0.5/230Vac / ≥80%/230Vac	/	/	
wer factor ID ficiency -rush current (peak uration) rp. power input on md-by p-load	≥0.5/230Vac / ≥80%/230Vac	/	/	
HD ficiency -rush current (peak uration) /p. power input on und-by p-load	/ ≥80%/230Vac	/	/	
ficiency -rush current (peak uration) 'p. power input on ind-by o-load		/ ≥81%/230Vac	/	
rush current (peak iration) p. power input on ind-by o-load		≥81%/230Vac	> 010/ /22077	
uration) rp. power input on nnd-by p-load	I<60A/350uS@230Vac		≥81%/230Vac	
o-load			-	
	Pin<1W			
ut alaanit	Max. output voltage (no-load	voltage) 80V		
rt-circuit	Hiccup mode (auto-recovery)			
orking temperature				
orking humidity	20-90%RH (no condensation)			
orage nperature/humidity	-40° C ~ $+80^{\circ}$ C (6 months under the class I environment); 10-90%RH (no condensation)			
mospheric essure	86-106KPa			
ertifications	TUV, RCM, CE, CCC			
-pot test	I/P-O/P: 3.75KVac, <5mA, 60S			
sulation resistance	I/P-O/P: 500VDC, >100MΩ			
rge level	Comply with IEC61000-4-5(L/N: 1KV)			
AI	Comply with EN55015, EN61000-3-2.			
AS	Comply with EN61000-4-2, 3, 4, 5, 6, 8, 11; EN61547.			
cking (weight)	Net weight:52g±5%/pc;160pcs		rton size:39x29 x21cm	
((LxWxH).				
level	IP20			
arranty condition	3 years (Max. case temperatur	e must not exceed 80° C).		
AC power source: CHROMA6530, digital power meter: CHROMA66202, Oscilloscope: Tektronix DPO3014, DC electronic load: M9712B, LED board, constant temperature and humidity chamber, lightning surge generator: Everfine EMS61000-5B, rapid group pulse generator: Everfine EMS61000-4A, spectroanalyzer: KH3935, hi-pot tester: TH9201B, flicker-free tester (flicker-free coefficient tester) 60N-01, etc.				
The parameters above including the power factor, THD, efficiency are all tested under the ambient temperature 25				
°C and humidity 50%, AC input 230V and 90% DC load.				
rating level or above. 3. As a part of the LED lamp, the LED driver is not the only factor determining the EMC performance of the LED				
	 Everfine EMS61000-5B, rapid group pulse generator: Everfine EMS61000-4A, spectroanalyzer: KH3935, hi-pot tester: TH9201B, flicker-free tester (flicker-free coefficient tester) 60N-01, etc. The parameters above including the power factor, THD, efficiency are all tested under the ambient temperature 25 °C and humidity 50%, AC input 230V and 90% DC load. 1.In the power supply circuit, it is recommended that the customer should install an over-under-voltage protection nd surge protection device to ensure the safety of using electricity. 2.The PC cover, shell, end caps used together with the LED driver inside the LED lamp must meet the UL94V-0 fire rating level or above. 			

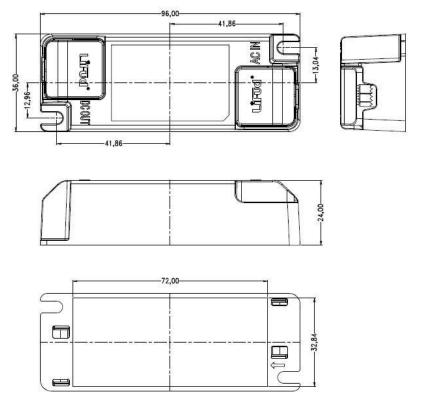


3. Product Referenced Lifetime Curve

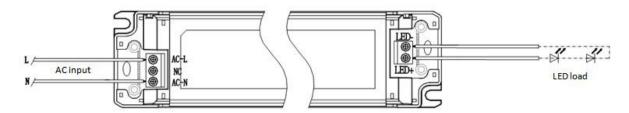
The curve below illustrates the driver's lifetime data when the LED driver's Max. case temperature reaches 40°C, 50°C, 60°C, 70°C and 80°C.



4. Dimensional Drawing (unit: mm)



5. Wire Connection Diagram:



Model	LF-GIR013YS	Series	flicker-free AC220-240V plastic case
-------	-------------	--------	--------------------------------------