

PRODUCT PHOTO

SPECIFICATIONS

- · Default driving method is constant current input
- CCT Range from 1800K up to 6500K
- This module is standard and can be connected as 6 Series 20 Parallel.
- Luminous flux range from 665,28 lm to 5190 lm
- Efficacy of the module up to 212 lm/W
- CRI 80 is standard, CRI 70 and CRI 90 are available
- Outstanding system color tolerance MacAdam 3 over the full operating area
- Simple installation (e.g. screw)
- Long life-time > 60,000 hours
- 5 years guarantee at specified conditions



APPLICATIONS







Indoor

chitectural Office Light Lighting

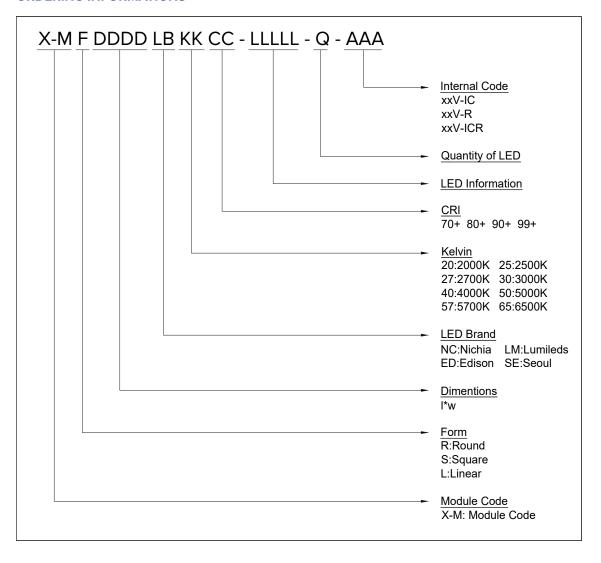
PHOTOMETRY



TECHNICAL DATA

Beam Angle	-				
Ambient temperature range					
Tc max	85°C				
	Seoul IAH0	Lumileds 2835 2K1	Lumileds 2835 HE		
Max. DC forward current	1600	1600	1600		
Typical voltage of LED Module at max current	24V	24V	24V		
Insulation test voltage	2kV	2kV	2kV		
ESD classification	Class 1	Class 1	Class 1		
Risk group (EN 62471:2008)	2	2	2		
Type of protection	IP00	IP00	IP00		

ORDERING INFORMATIONS



X-ML121000SE4080-IAH0-120-24V-IR

X-ML121000SE4080-IAH0-120-24V-IR

X-ML121000SE4080-IAH0-120-24V-IR

DRIVING CURRENT VS LUMEN OUTPUT SPECIFICATION

Comm	on Characteristic	[@Tj : 85°C] ;					
Module Code	X-ML121000SE40	80-IAH0-120-24	IV-IR				
PCB Material	CE	CEM1 Electrical Connection		nnection			
Operating Temperature (°C)	-40 ~	+100	Parallel	20			
Storage Temperature (°C)	-40 ~ +55 Series		6				
Thermal Conductivity (W/m-K)	1	>	LED Quantity 120				
LED	Seoul IAH0						
Correlated Color Temperature (CCT)		4000K					
Color Rendering Index (CRI)		80+					
Module Operating Voltage (V)	24	24	24				
Module Operating Current (mA)	1000	1300	1600				
Branch Operating Current (mA)	50	65	80				
Module Power (W)	24,00	31,20	38,40)			
Module Light Output (lm)	2.712	3.479	4.224	1			
Module Efficiency (lm/W)	113	112	110				
LED	Lumileds 2835 2K1						
Correlated Color Temperature (CCT)	4000K						
Color Rendering Index (CRI)		80+					
Module Operating Voltage (V)	24	24	24				
Module Operating Current (mA)	1000	1300	1600				
Branch Operating Current (mA)	50	65	80				
Module Power (W)	24,00	31,20	38,40)			
Module Light Output (lm)	3.336	4.274	5.184	1			
Module Efficiency (lm/W)	139	137	135				
LED	Lumileds 2835 HE						
Correlated Color Temperature (CCT)		4000K					
Color Rendering Index (CRI)		80+					
Module Operating Voltage (V)	24	24	24				
Module Operating Current (mA)	1000	1300	1600				
Branch Operating Current (mA)	50	65	80				
Module Power (W)	24,00	31,20	38,40	38,40			
Module Light Output (lm)	3.360	4.337	5.299)			
Module Efficiency (lm/W)	140	139	138	-			
·							


The table below shows how to Module Light Output changes depending on CCT (K)

Lumen Output Multiplier								
LED	2700K (CRI 80)	3000K (CRI 80)	4000K (CRI 80)	5000K (CRI 80)	6500K (CRI 80)			
Seoul IAH0	0,93	0,93	1	1	1			
Lumileds 2835 2K1	0,9696	0,985	1	1	1			
Lumileds 2835 HE	0,97	0,961	1	1	1			

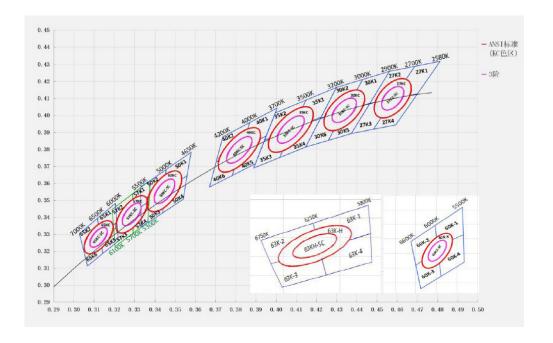
Relative luminous intensity versus CCT (K)



X-ML121000SE4080-IAH0-120-24V-IR



CCT AND BINNING INFORMATION



X-ML121000SE4080-IAH0-120-24V-IR

LEGAL NOTICE

Product information provided by TLS Teknoloji Sistemleri San ve Dış Tic AŞ ("TLS") in this document is believed to be correct and accurate. TLS reserves the right to change/correct the specifications and other data or information relating to products without notice but TLS accepts no liability for errors that may appear in this document, howsoever occurring, or liability arising from the use or application of any information or data provided herein. Neither the supply of such information, nor the purchase or use of products conveys any licence or permission under patent, copyright, trademark or other intellectual property right of TLS or third parties.

Products sold by TLS are subject to its standard Terms and Conditions of Sale that are available on request. No warranty is given that products do not infringe the intellectual property rights of third parties, and furthermore, the use of products in certain ways or in combination with TLS, or non-TLS furnished equipments/components may infringe intellectual property rights of TLS.

The purpose of this document is to provide information only and it may not be used, applied or reproduced (in whole or in part) for any purpose nor be taken as a representation relating to the products in question. No warranty or guarantee express or implied is made concerning the capability, performance or suitability of any product, and information concerning possible applications or methods of use is provided for guidance only and not as a recommendation. The user is solely responsible for determining the performance and suitability of the product in any application and checking that any specification or data it seeks to rely on has not been superseded.

Products are intended for normal commercial applications. For applications requiring unusual environmental requirements, extended temperature range, or high reliability capability (e.g. military, or medical applications), special processing/testing/conditions of sale may be available on application to TLS.

CONTACT

TLS Teknoloji Sistemleri San ve Dış Tic AŞ

Akçaburgaz Mahallesi 3080. Sokak No:5 Esenyurt / İstanbul / TURKEY

info@tlsteknoloji.com +90 444 27 33



X-ML121000SE4080-IAH0-120-24V-IR