

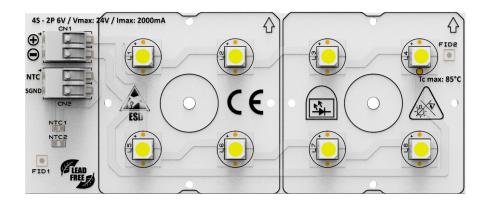


X-MS50122LMxx-5050-8

Square Series

www.**tlsteknoloji**.com

PRODUCT PHOTO

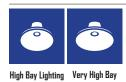


SPECIFICATIONS

- · Default driving method is constant current input
- CCT Range from 2200°K up to 6500°K
- Luminous flux range from 2056 lm to 4118 lm
- Efficacy of the module up to 204 lm/W
- CRI 80 is standart, CRI 70 and CRI 90 are available
- Outstanding system color tolerance MacAdam 3 over the full operating area
- Simple installation (e.g. screw)
- Long life-time > 60,000 hours
- 5 years guarantee at specified conditions




APPLICATIONS



Lighting

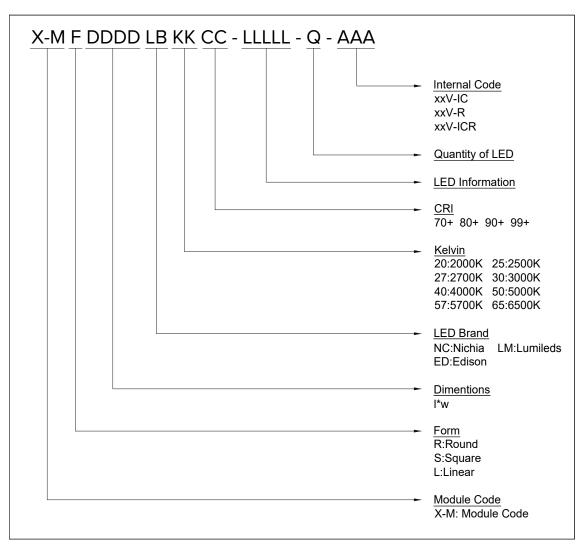
PHOTOMETRY



TECHNICAL DATA

Beam Angle	120°
Ambient temperature range	-25° ~ +55°C
Tc max	85°C
Max. DC forward current	1000mA
Typical voltage of LED Module at max current	23V
Insulation test voltage	2kV
ESD classification	Class 1
Risk group (EN 62471:2008)	2
Type of protection	IP00

ORDERING INFORMATIONS



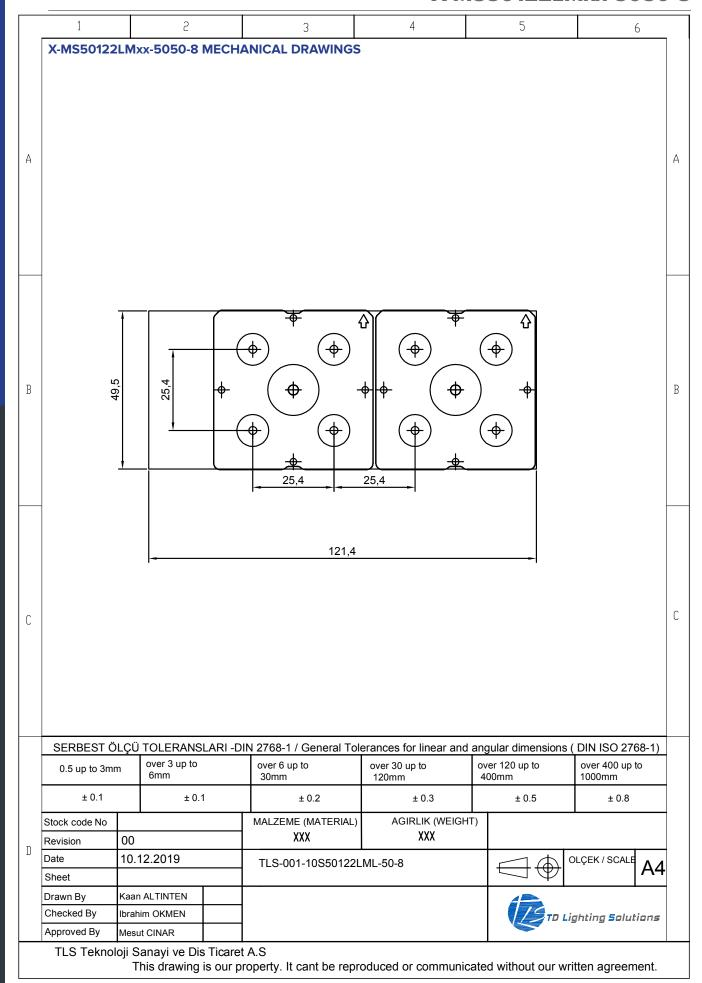
DRIVING CURRENT VS LUMEN OUTPUT SPECIFICATION

Common Characteristic [@Tj : 85°C];								
Moldule Code	X-MS50122LMxx-5050-8							
PCB Material	ALU Electrical Conn		nection					
Operating Temperature (°C)	-40 ~ +85 Parallel		Parallel	2				
Storage Temperature (°C)	-40	~ +55	Series	4				
Thermal Conductivity (W/m-K)		1>	LED Quantity	8				
LED	5050 - Round							
Correlated Color Temperature (CCT)	4000K							
Color Rendering Index (CRI)		+08						
Module Operating Voltage (V)	21,20	22,00	23,40					
Module Operating Current (mA)	500	700	1000					
Branch Operating Current (mA)	250	350	500					
Module Power (W)	10,60	15,40	15,40 23,40					
Module Light Output (lm)	2.056	2.664	64 3.697					
Module Efficiency (lm/W)	194	173	158					
LED	5050- SQ							
Correlated Color Temperature (CCT)		4000K						
Color Rendering Index (CRI)		+08						
Module Operating Voltage (V)	21,20	22,00	23,40					
Module Operating Current (mA)	500	700	1000					
Branch Operating Current (mA)	250	350	500					
Module Power (W)	10,60	10,60 15,40 23,40						
Module Light Output (lm)	2.162	2.895	4.118					
Module Efficiency (lm/W)	204	188	176					

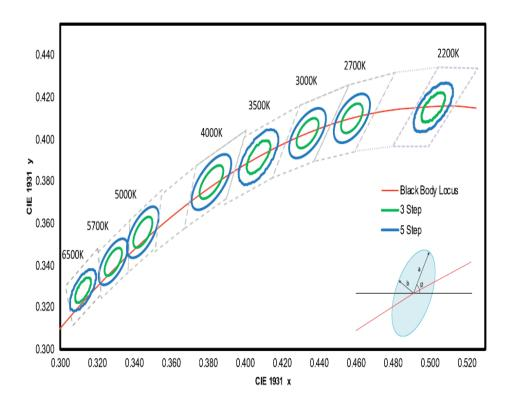
The table below shows how to Module Light Output changes depending on CCT (°K)

Lumen Output Multiplier								
LED	2700°K (CRI 80)	3000°K (CRI 80)	4000°K (CRI 80)	5000°K (CRI 80)	6500°K (CRI 80)			
5050-SQ	0,875	0,916	1	1	1			
5050-Round	0,83	0,88	0,92	0,92	0,92			

Relative luminous intensity versus CCT (°K)



CCT AND BINNING INFORMATION



LEGAL NOTICE

Product information provided by TLS Teknoloji Sistemleri San ve Dış Tic AŞ ("TLS") in this document is believed to be correct and accurate. TLS reserves the right to change/correct the specifications and other data or information relating to products without notice but TLS accepts no liability for errors that may appear in this document, howsoever occurring, or liability arising from the use or application of any information or data provided herein. Neither the supply of such information, nor the purchase or use of products conveys any licence or permission under patent, copyright, trademark or other intellectual property right of TLS or third parties.

Products sold by TLS are subject to its standard Terms and Conditions of Sale that are available on request. No warranty is given that products do not infringe the intellectual property rights of third parties, and furthermore, the use of products in certain ways or in combination with TLS, or non-TLS furnished equipments/components may infringe intellectual property rights of TLS.

The purpose of this document is to provide information only and it may not be used, applied or reproduced (in whole or in part) for any purpose nor be taken as a representation relating to the products in question. No warranty or guarantee express or implied is made concerning the capability, performance or suitability of any product, and information concerning possible applications or methods of use is provided for guidance only and not as a recommendation. The user is solely responsible for determining the performance and suitability of the product in any application and checking that any specification or data it seeks to rely on has not been superseded.

Products are intended for normal commercial applications. For applications requiring unusual environmental requirements, extended temperature range, or high reliability capability (e.g. military, or medical applications), special processing/testing/conditions of sale may be available on application to TLS.

CONTACT

TLS Teknoloji Sistemleri San ve Dış Tic AŞ

Akçaburgaz Mahallesi 3080. Sokak No:5 Esenyurt / İstanbul / TURKEY

info@tlsteknoloji.com +90 444 27 33

